

## INVESTOR PRESENTATION

Jan 2023

## SAFE HARBOR STATEMENT

This presentation contains "forward-looking" statements within the meaning of Section 27A of the Securities Act of 1933, and Section 21E of the U.S. Securities Exchange Act of 1934, as amended, which include all statements other than statements of historical facts, including, without limitation, any statements preceded by, followed by or that include the words "targets", "believes", "expects", "aims", "intends", "will", "may", "anticipates", "would", "could" or similar expressions or the negative thereof. Such forward-looking statements involve known and unknown risks, uncertainties and other important factors beyond the Company's control that could cause the actual results, performance or achievements of the Company to be materially different from future results, performance or achievements expressed or implied by such forward -looking statements, including, among others, the achievement of anticipated levels of profitability, growth, cost and synergy of recent acquisitions, the impact of competitive pricing, the ability to obtain necessary regulatory approvals and licenses, the impact of developments in the economic, political and legal environment of the People's Republic of China and other jurisdictions, volatility in stock markets or in the price of the Company's shares, financial risk management and the impact of general business and global economic conditions.

Such forward-looking statements are based on numerous assumptions regarding the Company's present and future business strategies and the environment in which the Company will operate in the future. By their nature, forward-looking statements involve risks and uncertainties because they relate to events and depend on circumstances that may or may not occur in the future. These forward-looking statements speak only as at the date as of which they are made, and the Company expressly disclaims any obligation or undertaking to disseminate any updates or revisions to any forward-looking statements contained herein to reflect any change in the Company's expectations with regard thereto or any change in events, conditions or circumstances on which any such statements are based. Forward-looking statements contained in this presentation regarding past trends or activities should not be taken as a representation that such trends or activities will continue in the future. Neither the Company, nor any of its agents, employees or advisors intends or has any duty or obligation to supplement, amend, update or revise any of the forward-looking statements contained in this presentation, whether as a result of new information, future events or otherwise.

Substantial uncertainties and restrictions with respect to the political and economic policies of the PRC government and PRC laws and regulations could have a significant impact upon the business that we may be able to conduct in the PRC and accordingly on the results of our operations and financial condition.

The information contained in this presentation is provided as at the date of this presentation and is subject to change without notice. The distribution of this presentation in other jurisdictions may be restricted by law, and persons into whose possession in this presentation comes should inform themselves about, and observe, any such restrictions.

#### Kandi Technologies Group

- Products span the value chain of EV parts, vehicles and services
- Based in Jinhua, Zhejiang Province in China







### Nasdaq-listed Since 2007



Open	2.66
Close	2.69
Prev. Close	2.68
Day High	2.75
Day Low	2.66
52 Week High	3.75
52 Week High Date	3/21/202
52 Week Low	2.00
52 Week Low Date	09/26/20
Market Cap	199.6861
Average 10D Volume	0.18M
Shares Outstanding	74.23M

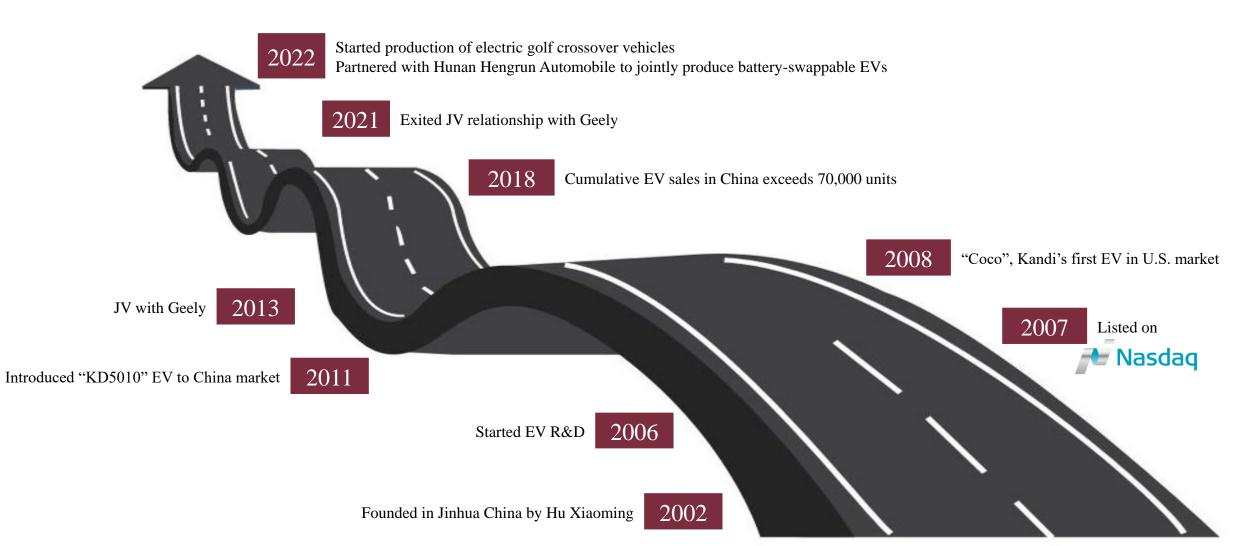
Sources: Koyfin, CNBC.

As of 4pm EST, January 31, 2023.



#### **HISTORY OF INNOVATION**







Mr. Hu Xiaoming was appointed as President and Chairman of the Board in June 2007. Prior to joining the Company, from October 2003 to April 2005, Mr. Hu served as Project Manager (Chief Scientist) in the WX Pure Electric Vehicle Development Important Project of Electro-vehicle in the State 863 Plan. From October 1984 to March 2003, Mr. Hu served as: (i) Factory Director of the Yongkang Instrument Factory, (ii) Factory Director of the Yongkang Mini Car Factory, (iii) Chairman and General Manager of the Yongkang Vehicle Company, (iv) General Manager of the Wan Xiang Electric Vehicle Developing Center and (v) General Manager of the Wan Xiang Battery Company. Mr. Hu personally owned 4 invention patents and 7 utility model patents, which he transferred to the Company in fiscal year 2012.



Dr. Dong was appointed as CEO in January 2023. He brings over 20 years of experience in automobile industry with a broad background managing teams in the vehicle design, engineering, and development, manufacturing, and commercialization of innovative products. Prior to joining Kandi, he was General Manager of Jiangsu Xingchi Electric Power Technology Co., Ltd. in charge of overall operation and management of the development, production, and sales of electric off-road vehicles. He owns more than twenty patents in automobile safety technology and electric vehicles. He earned his Doctor of Engineering degree in Vehicle Engineering from Shanghai Tongji University.



Mr. Lim brings over 15 years of financial management and advisory services in both public and private companies. Prior to joining Kandi, he served as CFO of Takung Art Co., Ltd. (NYSE American: TKAT) from February 2019 to May 2020. Before that, he spent six years as Managing Director at Albeck Financial Services, a financial consulting firm, where he was responsible for overseeing SEC reporting, GAAP technical consultation, financial statement audit preparation, due diligence, and internal controls compliance services. He started his career in the U.S. as an auditor at Ernst & Young, after graduating with High Honors from the University of California, Santa Barbara, with a Bachelor of Arts degree in **Business Economics.** 

> Alan Lim Chief Financial Officer

Mr. Tai joined Kandi America's SC Autosports in mid-2018 to accelerate Kandi's plan to sell EVs in the U.S. Before Kandi, Mr. Tai spent nearly a decade as CEO of Bennche, a leading manufacturer of ATVs and UTVs, with a market focus on Texas. Mr. Tai has an MBA from the University of Dallas and Bachelors Degree in International Business from Fu Jen Catholic University in

Johnny Tai CEO of Kandi America

Taipei.

#### Hu Xiaoming Chairman of the Board

Dong Xueqin Chief Executive Officer

#### **INVESTMENT HIGHLIGHTS**



#### **DIVERSE BUSINESS**

- > Active across multiple parts of EV value chain
- > New business unit: off-road EV
- Less dependence on/risk from any single segment of value chain
- Multiple opportunities to monetize technology innovations



<u>EVs</u>

Focus on entry-level mass-market vehicles



<u>EV Parts</u> Sell a variety of parts to multiple OEMs



Battery Swap System KANDI IP 100% Automated Highly efficient: one-click battery swap in 90 seconds

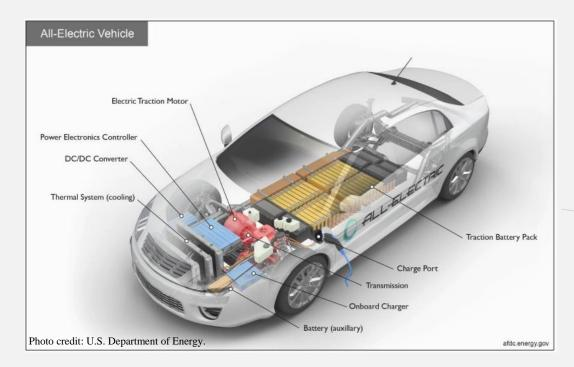


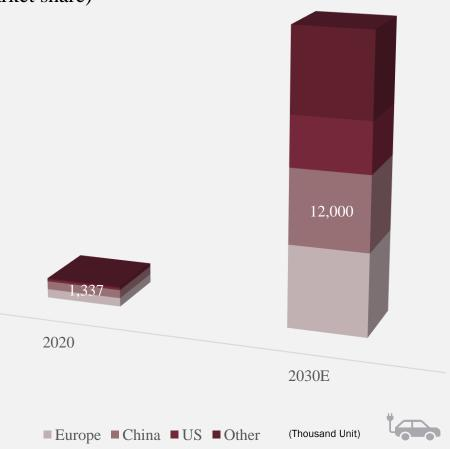
<u>Off-road EVs</u> Develop and build off-road EVs: ATV, UTV, GO-Karts, Crossover Electric Golf Carts



### **EV MARKET OPPORTUNITY**

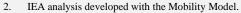
- China is the largest EV market in the world (over 50% global market share)<sup>1</sup>
- Projected 12 million units of EV sales in China by 2030<sup>2</sup>
- ➤ Approx. 25% annual growth projected in China 2020-2030<sup>2</sup>





#### Source:

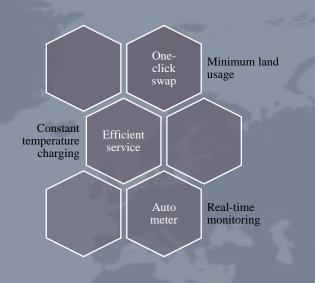
1. EV-Volumes.com





#### **BATTERY SWAP**

- Invented by KANDI in 2009
- Fully automated one-click battery swap in 90 seconds
- KANDI boasts over 10 patents in battery swap and a well-established smart battery swap system
- Swap station compatible with various vehicle models







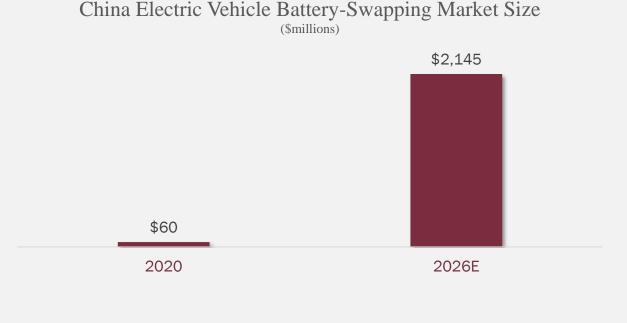






## **GROWING BATTERY SWAPPING MARKET**

- ➤ Kandi focused on building a ride hailing fleet composed of battery-swapping EVs
- ➢ Global EV battery swapping market is rapidly growing, especially in China¹
- Favorable regulations around battery swapping technology and infrastructure construction<sup>1</sup>
- Chinese government created first safety standards in 2020<sup>2</sup>
- ➤ China battery swap market projected to grow 82% annually from 2020 to 2026<sup>1</sup>



Source:

1. Qianzhan Industry Institute (前瞻产业研究院) 2. State Administration for Market Regulation

3. Note: RMB equivalent, 1 CNY = 0.15 USD



#### **OFF-ROAD AND ATVs**

> Award winning and fun!

Sold in China and the U.S.



MOTOR DAY

#### The Best Off-Road Go-Karts (2020 Reviews)



<u>Kieran Cunningham</u> Updated: June 9, 2020 Scooters & Bikes

Off-road go-karts come in a wide variety of shapes and sizes. They all, however, have one very important factor in common: the ability to provide an incredibly fun way to get around in the great outdoors, whether you're using your machine for recreation away from the beaten path, on a circuit, or just scooting around the farm or yard. Buyers in the marker for an off-road go-kart could be forgiven for being slightly overwhelmed by the vast variety of options out there, but in this article we aim to facilitate the selection process by introducing you to our selection of the 25 best models of off-road go-kart currently on the market in 2019.

We reviewed dozens of go-karts to identify the best of the best. We examined a range of factors, including type, engine size, handling, intended use, cost, and average customer reviews.

#### **Top Pick**



#### <u>Kandi 150cc 2-Seat Go-Kart</u>

Meet the Kandi 150cc 2-Seat Go-Kart, the best go-kart out there for all your off-road adventures.

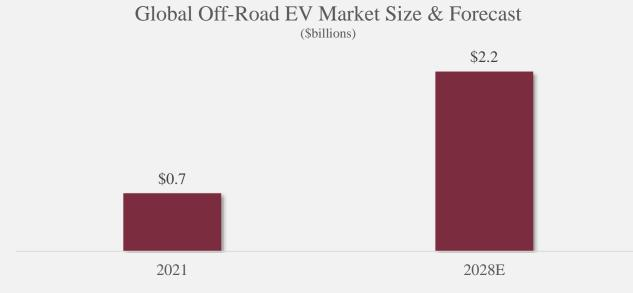
Buy on Amazor

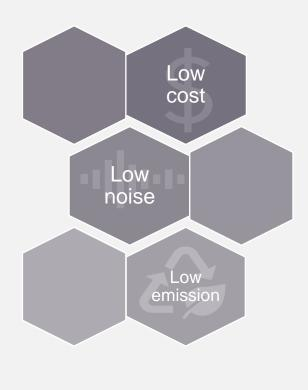
Having considered a large of number of off-road go-karts, we chose the <u>Kandi 150cc 2-Seat Go Kart</u> as our top pick. This very well-made go-kart packs plenty of power in a 150cc, air-cooled, single cylinder engine and can reach max speeds of 36 miles per hour. It also uses reassuringly robust roll bars, full suspension, and two seats equipped with dual four-point seat harnesses to maximize safety.



## **OFF-ROAD VEHICLES MARKET OUTLOOK**

- According to Insight Partners, the global off-road EV market is estimated to grow by nearly 19% annually from 2021 to 2028.
- ➢ North America is half of global market share in 2021.





#### Source:

The Insight Partners, *Electric Off-Road Vehicle Market Forecast to 2028 - COVID-19 Impact and Global Analysis By Vehicle (AIV-), Special Service Vehicle/Utility Terrain Vehicle (SSV/UTV), and Off-Road Motorcycles), Application (Utility, Sports, Recreation, and Military), and Geography, July 13, 2022.* 



#### **New Products**



Pure EV K32 Fully-enclosed electric 4WD utility terrain vehicle (UTV)



Electric Go-Cart Lucky<sup>1</sup> Lucky, a premium electric go-cart



"Crossover" Electric Golf Cart<sup>2</sup>

#### Notes:

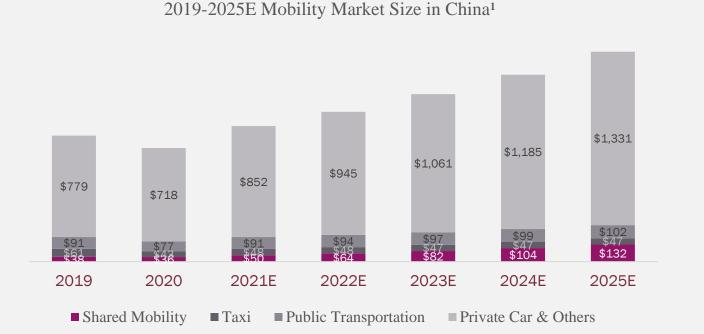
1. Lucky will soon be available in the U.S.

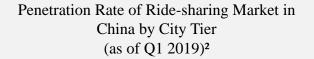
2. In Q1 2022, SC Autosports signed two MOU for 10,000 units of the "Crossover" electric golf carts (worth of \$68 million). As of Nov 20, 2022, the number of units produced and shipped to the U.S. was over 10,000.

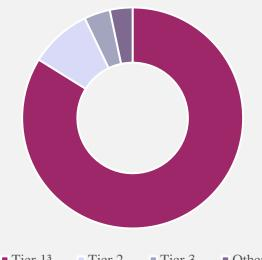


#### **RIDE-SHARING MARKET OUTLOOK**

- $\succ$ China shared mobility market was ~\$36B<sup>1</sup> in 2020 and projected to grow steadily
- Significant to shared mobility, app-based ride sharing forecasted to grow at a CAGR of 32% to reach \$107 B in 2025<sup>1</sup>.  $\geq$
- $\blacktriangleright$  Less than 6% penetration<sup>2</sup> in tier 3 or lower cities = significant market potential for KANDI







■ Tier 1<sup>3</sup> Tier 2 Tier 3

• Others

#### Source:

1. China Insights Consultancy (CIC), based on foreign exchange rate as of Dec 31, 2020, i.e. 1 USD = 6.5299 CNY

2. Frost & Sullivan

3. Includes new tier 1 cities, such as Tianjin and Chengdu, etc.

#### **RIDE-SHARING ALLIANCE**

Goal to build a county-level ride-hailing operation center by adopting an all-encompassing and compliant operating model with focus on Tier-3 and Tier-4 cities in China

#### Compliant Operator

Remain 100% compliant across China through company assets and self-run operation

#### Demand Oriented



Build an eco-system for commute based entirely on local needs by integrating compliant ride-hailing platforms, Kandiemployed drivers and battery-swapping mode. Contributes to the further standardization of ride-hailing industry in China

#### County Focused



Build the largest all-encompassing ridehailing operation network in China by covering everything from R&D and manufacturing of EVs to energy management to the operation of a nationwide platform



#### **BATTERY INNOVATION**

- Expanded battery business by acquiring Jiangxi Huiyi New Energy in 2021
  - In 2019, Huiyi was the first company in China to roll out IFR18650-2000mAh battery, which boasts a battery capacity 11% higher than the IFR18650-1800mAh battery in the industry at the time; granted two state patents as a result. The battery has won wide acclaim from market and clients since its debut.
  - In November 2021, Huiyi started mass production of IFR18650-2200mAh battery, which carries an energy density of 161.8Wh/kg, representing a 10% and 22% higher battery capacity than company's IFR18650-2000mAh battery and industry average, respectively





### **CASH (YEAR-END OR QUARTER-END)**

- ➤ As of September 30, 2022, the Company had \$210.2 million cash balance<sup>2</sup>.
- Balance sheet strength enables us to pursue high-demand niche markets such as off-road ATVs
- > Patiently awaiting restoration of order in China EV market.



(\$mln)



#### Note:

1. Cash includes cash and cash equivalents, and restricted cash at end of period.

2. Cash includes cash and cash equivalents, restricted cash, and Certificate of deposit at end of period.

#### REVENUE

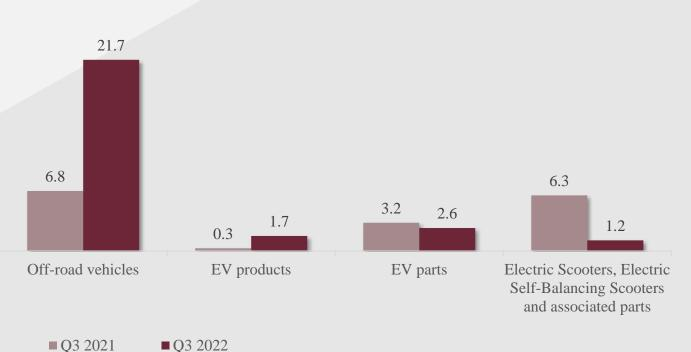


- Huge global demand for electrified off-road vehicles
- Kandi applying EV technology to off-road vehicle products
- Launching a variety of new models: electric utility terrain vehicles (UTVs), neighborhood EVs (NEV), golf carts and off-road crossover vehicles.
- ➢ Off-road grew in the first half of 2022



#### **REVENUE BREAKDOWN<sup>1</sup>**

- ➢ 3Q22 Revenue performance:
  - $\blacktriangleright$  Total revenue increased by 101% y/y, driven by strong growth of off-road vehicles sales.
  - ➢ Off-road vehicles sales increased by 217.6% y/y.
- ➢ Key factors:
  - Off-road vehicles continues to gain traction
  - More off-road products in the pipeline
- Traction in a variety of newly launched off-road vehicles:
  - > UTVs
  - Crossover golf karts
  - Beach dune buggy crossovers





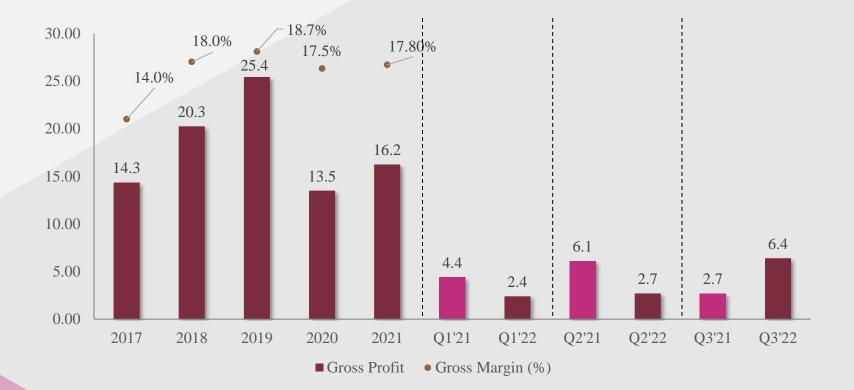
(\$mln)

#### **GROSS MARGIN**



(\$mln)

 Product mix shift to off-road vehicles, a segment with a higher gross margin that achieved significant growth in the past quarter



#### **NET PROFIT**



- ➢ Q3 2022: net income of \$1.1 million
- ➢ Q3 2021: net loss of \$7.9 million

(\$mln)

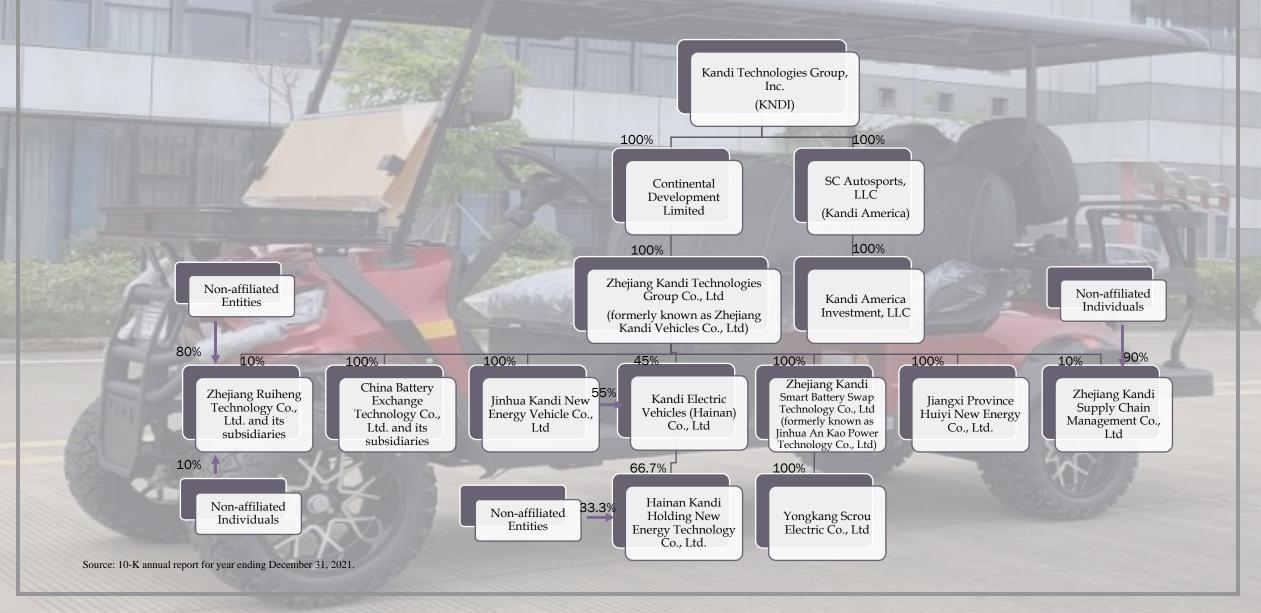


Note: GAAP net income of Q2 2021 was \$40.9 million, which included \$48.3 million gain from disposal of long-lived assets (relocation of Jinhua factory).

## APPENDIX

#### **ORGANIZATIONAL CHART**





## FINANCIAL HIGHLIGHTS



Fiscal Year Ending Dec 31							
\$ millions (excluding per share)	2017	2018	2019	2020	2021		
Revenue	102.8	112.4	135.7	76.9	91.5		
Gross Profit	14.3	20.3	25.4	13.5	16.2		
Operating Income (Loss)	(26.1)	(1.6)	0.9	0.8	1.3		
Net Income	(28.3)	(5.7)	(7.2)	(10.4)	22.9		
Fully Diluted EPS	(0.59)	(0.11)	(0.14)	(0.19)	0.30		
Select Balance Sheet Items							
Cash/cash Equivalent	4.9	15.7	5.5	142.1	129.2		
Restricted Cash	11.2	6.7	11.0	0.4	39.5		
Certificate of deposit				-	55.0		
Current Assets	238.3	167.3	195.6	307.1	342.6		
Current Liabilities	184.6	164.8	131.9	83.8	64.2		
Total Assets	438.3	428.8	371.2	495.2	520.2		

Source: 10-K filed with SEC.

# KANDI | K32

## A new frontier awaits.



For More Information

Kandi Technologies Group, Inc.

Ms. Kewa Luo Phone: +1 (212) 551-3610 Email: IR@kandigroup.com

The Blueshirt Group

U.S.: Mr. Gary Dvorchak, CFA Email: gary@blueshirtgroup.com